Haven

Hybrid Deluxe Function 🔁

This single motion sleeper function features deep seat comfort and auto-folding back to make the bed.





Stock Options

Upholstery & Legs

Walnut

Leg 126/12

W 1.5 x H 4.75



Grade A Atlantic 01 R-PES 100% Recycled Fabric



Grade A Atlantic 07 **R-PES** 100% Recycled Fabric

Brushed Metal Leg 236/12 W .75 x H 4.75

Configurations Shown above as HAVE-DHD-ATLA/01-126/12-WA

King Sleeper Sofa Available with any selection of Stock Options.

Queen Sleeper Loveseat

Available with any selection of Stock Options.



Pair it with Track

Choose a recliner to add additional non-sleeper seats to your home.

+ ADD-ON



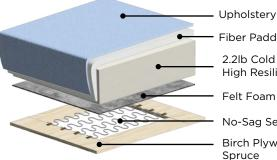
Decoration Cushion

Add style and comfort with our Decoration Cushions. mix or match upholstery.

Mattress Protector

A Mattress Protector adds a layer of comfort to your sleeper, for both the body and the mind.

Frame & Comfort Construction



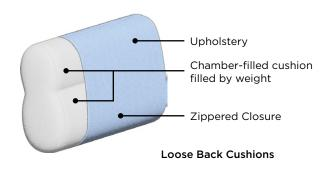
Fiber Padding

2.2lb Cold Cured Medium **High Resilience Foam**

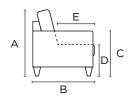
Felt Foam Protection

No-Sag Seat Suspension

Birch Plywood/Nordic Spruce



Explore more at www.luonto.com



General Measures*

A 35.5 B 42.25 C 27.25 D 17.75 E 23.5

Mattress Thickness 5 Total Depth Open 88.5

HAVE-CHD Max Loveseat Sleeper W 67.75 Queen 60x80



HAVE-DHD Sofa Sleeper W 84.75 King 76x80

Made To Order Modules

Reference the below modules to select and configure a custom order. Remember to build from left to right. Always select two arms, the rest is up to you.

Leg Requirements : 126/12, 236/12